

2013 Small and Medium Businesses Mobile Solutions Study

April, 2013

Sanjeev Aggarwal Laurie McCabe



Why is Mobility Solutions Important?



- In the next 3-4 years the mobile internet traffic will surpass the desktop internet traffic, driven by mobile internet/data enabled devices
- The Mobility focus is shifting away from wireless carriers and device manufacturers over to mobile apps used by employees and mobile apps SMB are developing to engage with their customers and prospects
- Many SMB are now including Mobility as an integral part of their company business and technology strategy
- Rise of the BYOD phenomena and implications for the SMB segment

Business Issues

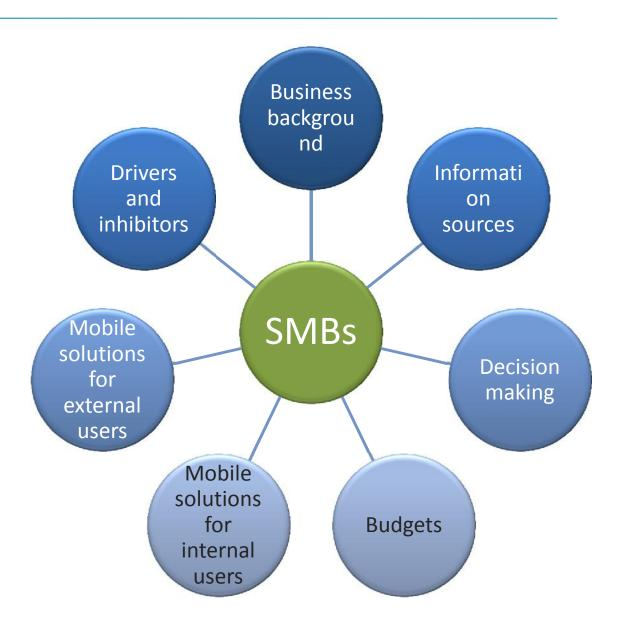


Mobile devices, applications and services are dramatically reshaping SMBs revenue models, business strategies and how employees interact with other employees, partners and customers. To gain share in this large and diverse market, vendors need to develop product and marketing strategies based on a solid understanding of:

- Key drivers and inhibitors for mobile solutions and services adoption.
- The discovery, learning, evaluation and selection process for mobile solutions and services.
- Top functions/workflows that SMBs use/plan to use mobile solutions for.
- Internal governance and purchase criteria for mobile solutions.
- How SMB factors such as company size, industry, user role and age of businesses impact attitudes, adoption, spending and plans for mobile solution.

Mobility Study Focus





The study will also provide trending insights based on year-over-year data comparisons with the SMB Group's 2012 Small and Medium Business Mobile Solutions Study.

Key Questions this Study Will Answer



- ✓ How do SMBs think mobile solutions can help address their key business challenges and opportunities?
- ✓ How much are SMBs spending today on mobile solutions—and how much do they expect to spend?
- ✓ What percentage of the IT budget is for mobile solutions and devices?
- ✓ What are SMBs' top information sources for mobile solutions trends and information?
- ✓ What are the top drivers and inhibitors for SMBs to adopt mobile business solutions?
- ✓ What business functions (and top applications) are SMBs using mobile solutions for now—and for what are they planning to use them?
- ✓ What solutions do mobile solutions need to integrate with?
- ✓ What percentage of SMB employees use smart mobile devices and solutions for work?
- ✓ What kind of policies and governance do SMBs have about providing mobile devices, solutions and services to employees?
- ✓ How does mobile solution adoption vary based on company size, user roles, industry, and company age?
- ✓ How does mobile solution adoption impact broader SMB business and technology strategy?
- ✓ What's the role of mobile application marketplaces in the consideration, evaluation and purchase process for mobile business solutions?
- ✓ What mobile solutions (and top applications) are the SMBs planning to offer to their customers, prospects, partners, etc.? (e.g. Mobile e-commerce and mobile payment processing)
- ✓ Adoption of MDM and Mobile apps platform and requirements
- ✓ Top vendors for MDM and Mobile apps platform
- ✓ Detailed SMB market segmentation for mobility

Deliverables and Pricing



Option A: Extended Package—Study Results, Presentation plus Additional Cross Tabs and Inquiry time \$18,000

- Study presentation (Power Point format)
- Web conference presentation of key findings and Q&A
- 3 hours of additional inquiry (including additional crosstabs)
- PDF of study results with employee size crosstab banner for all questions
- Analysis and crosstabs by industry
- SMB Group will compare similar data points from the 2010 SMB Routes-to-Market Survey to provide trend analysis in key areas

Option B: Basic Package—Study Results \$16,000

- Study presentation (Power Point format)
- PDF of study results with employee size crosstab banner for all questions

Please contact us if you'd like to schedule time to learn more.

clientservices@smb-gr.com or call Sanjeev Aggarwal (508)410-3562



2013 Small and Medium Businesses Mobile Solutions Study

Example of Analysis and Presentation

April 2013

SMB Group www.smb-gr.com

> Sanjeev Aggarwal Laurie McCabe




Table of Contents

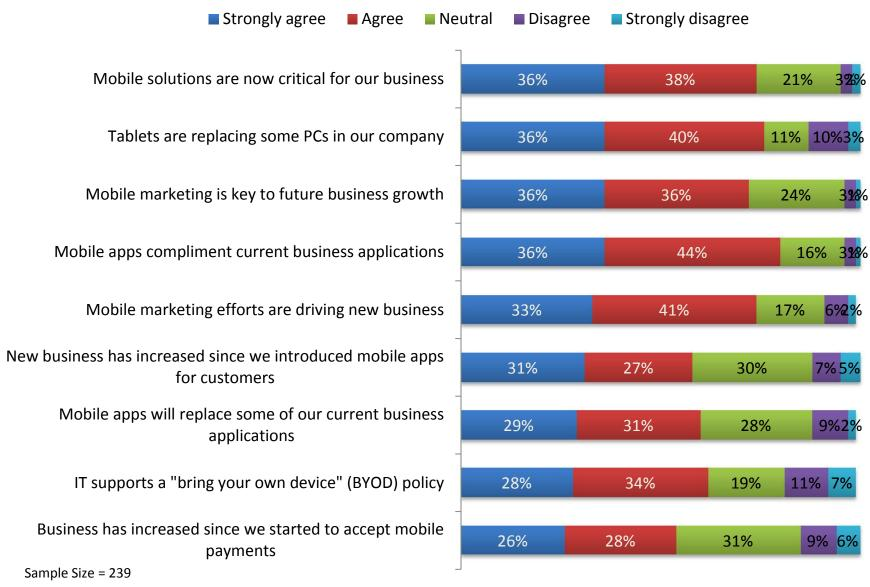


- About the 2013 Small and Medium Business Mobile Solutions Study
- Executive Summary and Key Findings
- Very Small Business: 1-19 Employee Analysis
 - Core Respondent Demographics
 - Survey Highlights
 - Detailed Demographics
- Small Business: 1-99 Employees Analysis
 - Core Respondent Demographics
 - Survey Highlights
 - Detailed Demographics
- Medium Business: 100-1,000 Employees Analysis
 - Core Respondent Demographics
 - Survey Highlights
 - Detailed Demographics

Attitudes About Mobility

14) Do you agree or disagree with the following statements?

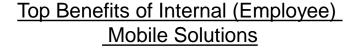




^{4/15/2013 ©} SMB Group 9

SMB Perceived Benefits of Internal Vs. External Mobile Solutions

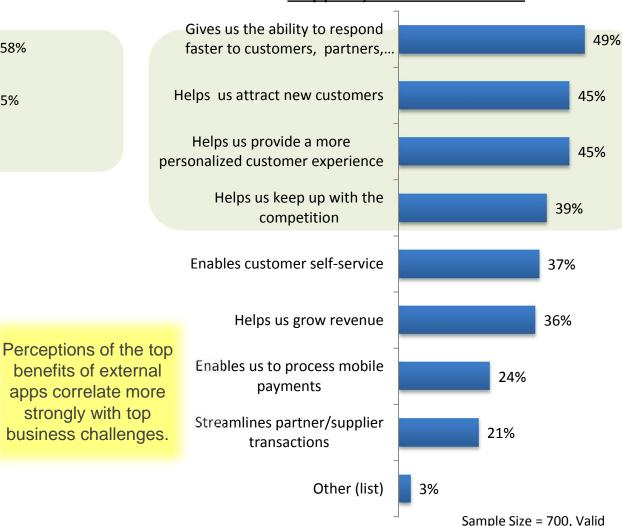






Valid Cases = 700
21) What do you view as the top 3 benefits for your company's employees to use mobile devices, service plans and mobile applications for business purposes?

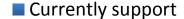
Top Benefits of External (Customer, Partner, Supplier) Mobile Solutions



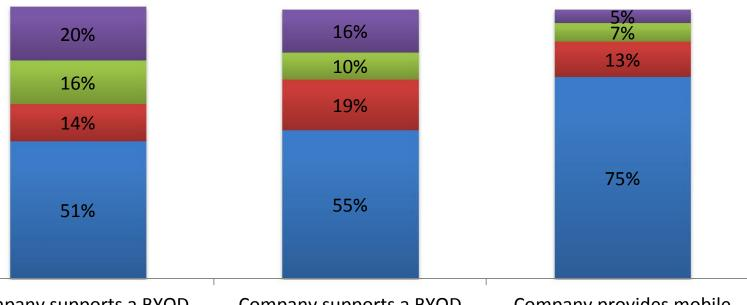
32) What are the top 3 benefits of having a mobile website and/or mobile business applications for external users (customers, partners, suppliers, etc.)?

How MBs Provide Mobile Devices To Employees





- Planning to support in next 12 months
- Considering but no specific timeframe
 Not planning to support



Company
provided remains
flat compared to
last year. The
BYOD part has
more than
doubled
compared to
2012.

Company supports a BYOD policy, in which employees can select and use a mobile devices of their own choosing

Company supports a BYOD policy, in which employees can use their own company approved mobile devices

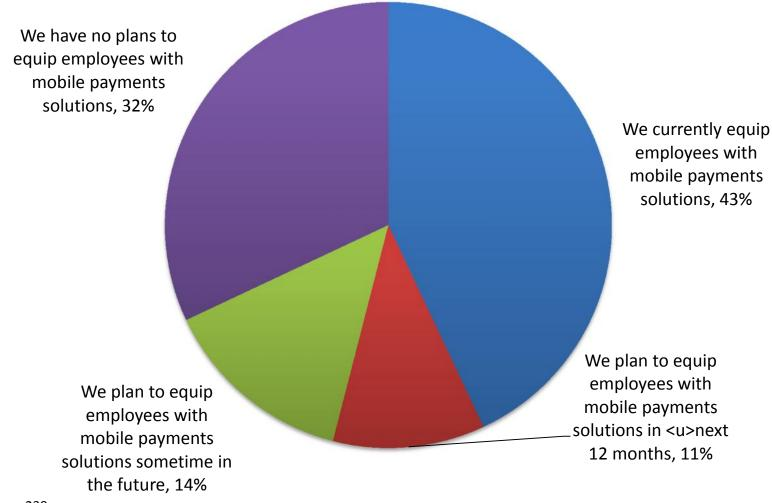
Company provides mobile devices and service for employees

Sample Size = 239

15) In which of the following ways does your company enable employees to use mobile devices?

Use and Plans of Mobile Payments Apps Via an Employee Device



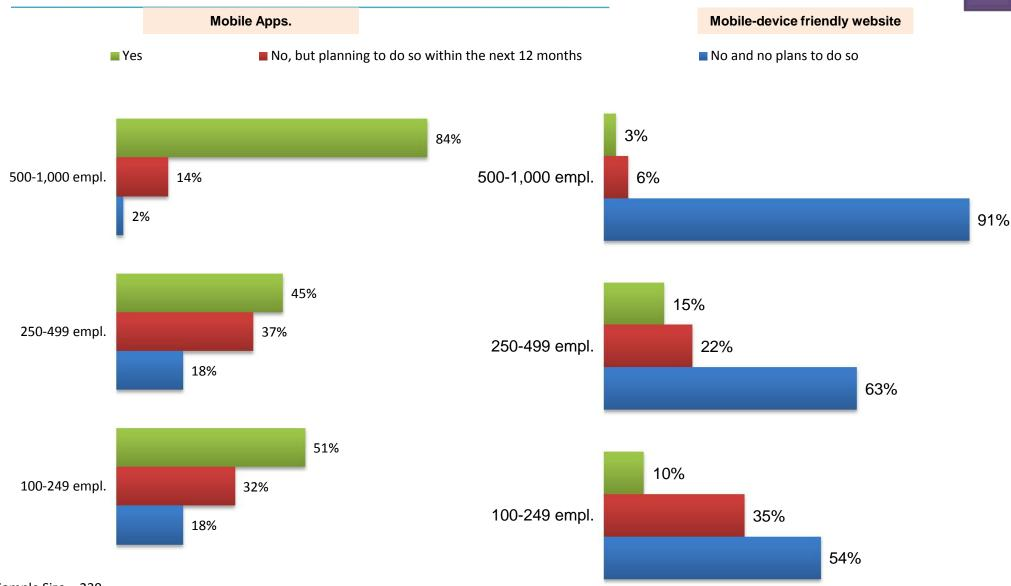


Sample Size = 239

26) Do you currently/plan to equip any of your employees with mobile payments solutions such as Intuit GoPayments, Square, etc. to enable them to accept customer payments on their mobile devices?

Use of/Plans for Customer (External) Mobile Apps





Sample Size = 239

30) Does your company have the following?

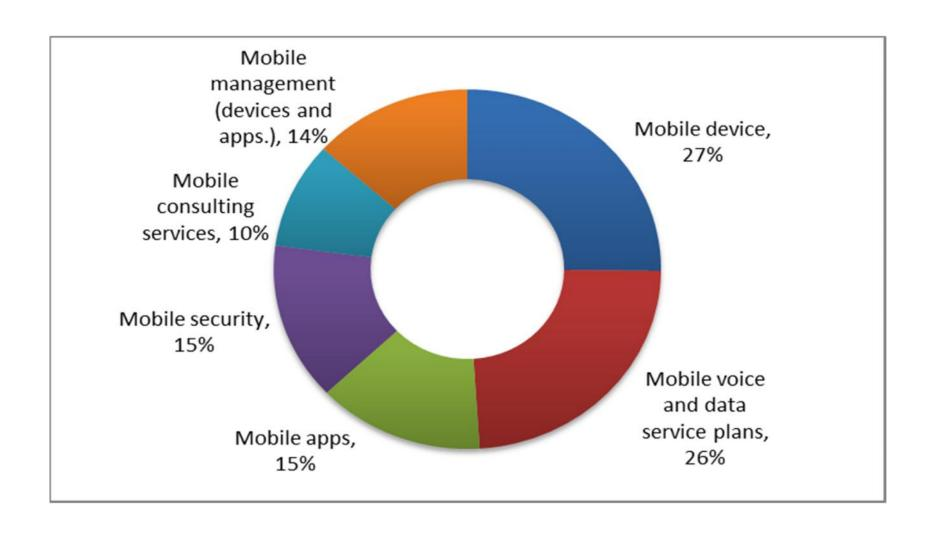
Top <u>Current</u> Mobile Business Apps by Industry <u>Internal Employees</u>



Business Apps - Currently Use	Banking/ investm ents	/Twittar	Custom er relations hip/sales manage ment	Delivery & shipmen t applicati ons (order & shipmen t tracking, etc.)	Payment processi ng	Order entry and manage ment	Financia I manage ment	Expense manage ment	g and	Busines s analytics	Time manage ment & time capture	Field service apps	Payroll	Supply chain integra tion/inv entory manag ement	Fleet asset trackin g
Personal Services	69%	81%	69%	69%	69%	62%	62%	50%	50%	38%	44%	50%	31%	44%	31%
IT Services/Technology/VAR/ Systems Integrator	70%	60%	70%	30%	60%	50%	60%	50%	50%	40%	30%	40%	40%	60%	20%
Wholesale/Distribution	47%	53%	67%	60%	47%	47%	53%	47%	40%	47%	33%	47%	40%	27%	27%
Healthcare, Medical & Dental	73%	47%	60%	40%	33%	33%	27%	27%	40%	33%	40%	27%	33%	27%	13%
Financial Services/Banking/ Insurance	50%	55%	40%	35%	30%	40%	45%	40%	25%	40%	35%	30%	30%	25%	20%
Retail	45%	65%	48%	48%	42%	52%	35%	29%	39%	13%	23%	26%	26%	29%	10%
Manufacturing - Discrete	27%	27%	18%	45%	36%	36%	36%	36%	27%	45%	27%	27%	27%	18%	18%
Construction/Real Estate	40%	30%	33%	40%	33%	28%	16%	23%	19%	14%	23%	21%	21%	19%	7%
Professional Services (Consulting, Accounting, Legal)	43%	43%	30%	33%	20%	16%	28%	28%	15%	20%	26%	11%	18%	10%	8%

2013 SMB Allocation of Mobile Budgets





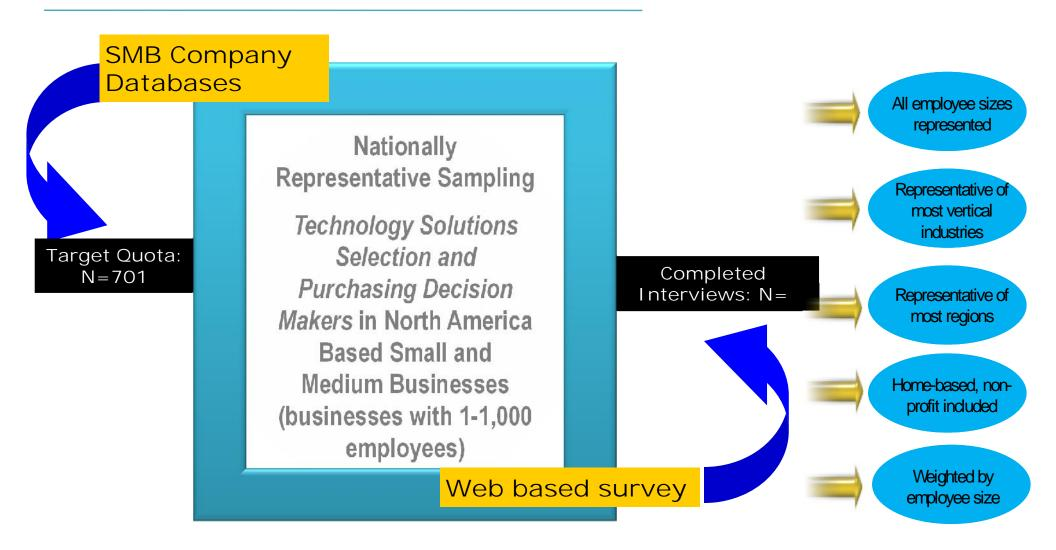
Methodology



- Web-based survey
- Data collected in late march 2013
- Sample selection: Random sample of small and medium businesses
- 48 questions
- 701 respondents/completed interviews covering the four segments:
 - Very small business (1-19 employees)
 - Small business (20-49 employees, 50-99 employees)
 - Medium business (100-249 employees, 250-499 employees)
 - Mid-market business (500 to 999 employees)
- SMB survey respondents are responsible for making Mobility Solutions evaluating and purchasing decisions.
- The survey is intended to provide directional guidance to solution providers as they develop their go-to-market strategies and messaging

Survey Process





SMBs Defined



Small Businesses

- Fewer than 100 employees (full-time) across entire corporation
 - Education, government, non-profit organizations are included
- Location:
 - Home-based businesses (Soho) are included
 - Non-profits are included
 - Located in North America
- Franchises are not included
 - Purchase decisions driven by business/location being surveyed

Medium Businesses

- 100 1,000 employees (full-time)
 across entire corporation
 - Education, government, non-profit organizations are included
- Location:
 - Commercial location
 - Non-profits are included
 - Located in North America
- Franchises are not included
 - Purchase decisions driven by business/location being surveyed